Forward Deck 19

Aft

Deck 19

Forward Deck 18

Aft

Deck 18

Deck 17

## **ACCOMMODATIONS SYMBOL LEGEND**

- ➤ King Bed does not convert to Twin Beds
- ★ 2 Twin Beds (convert to King) and Single Sofa Bed
- 2 Twin Beds (convert to King) and 1 Upper Pullman ♦ King Bed (does not convert to Twin Beds) and Single Sofa Bed
- King Bed (does not convert to Twin Beds) and 1 Upper Pullman
- : 2 Twin Beds (convert to King) and 2 Upper Pullmans
- 2 Twin Beds (convert to King), Single Sofa Bed and 1 Upper Pullman
- † 2 Twin Beds (convert to King) and Double Sofa Bed
- ∞ 2 Twin Beds (convert to King), Double Sofa Bed and
- Connecting staterooms (ideal for families and groups of friends)

All accommodations are non-smoking.

Accessible staterooms are available for guests with disabilities. Please contact Guest Access Services at 1-800-438-6744 ext. 70025 for details, or visit //www.carnival.com/about-carnival/special-needs.aspx

Not all staterooms can accommodate scooters. If traveling with a scooter, please visit https://www.carnival.com/about-carnival/special-needs.aspx to review your ship's PDF accessible deck plan and confirm the stateroom vou have selected accommodates vour needs.

# **CATEGORIES**



70 Cove Balcony

Deck 11

Deck 12

Deck 14

Deck 15

Deck 16

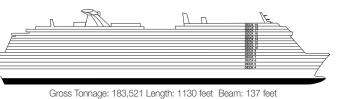
7X Junior Balcony 8A 8B 8C 8D 8E 8F 8G Balcony

8J 8K Extended Balcony

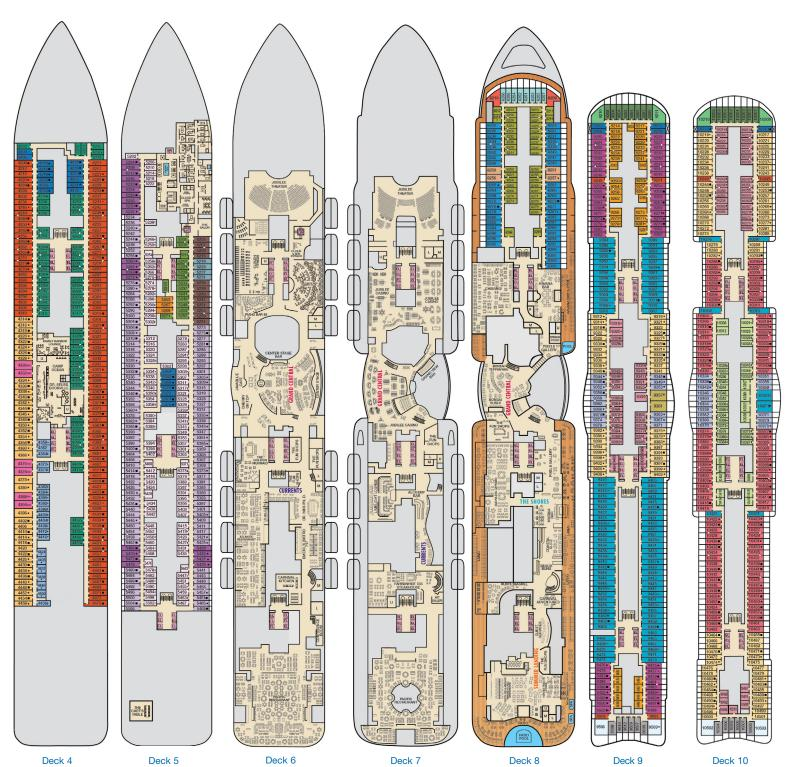


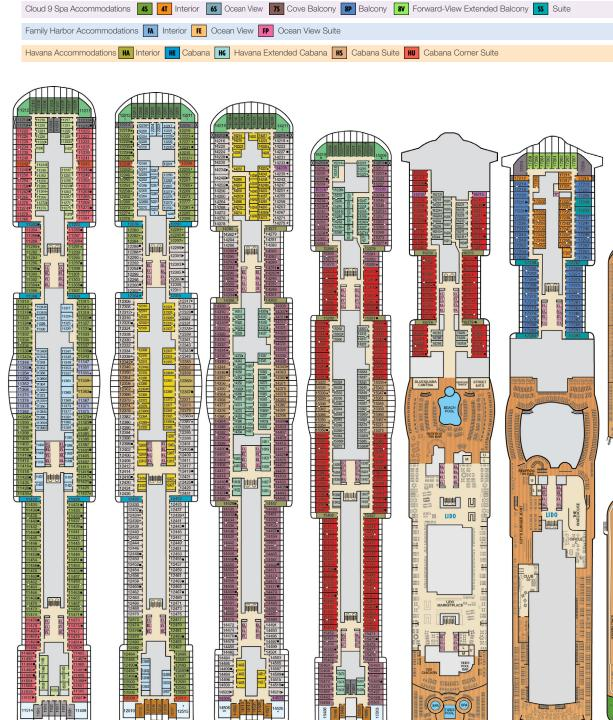
Carnival Excel Corner Suite Carnival Excel Aft Suite

SV Carnival Excel Presidential Suite



Cruising Speed: 17 Knots Guest Capacity: 5,374 (Double Occupancy) Total Staff: 1,735 Registry: Panama





# **CARNIVAL JUBILEE**<sub>TM</sub>

## **ACCOMMODATIONS SYMBOL LEGEND**

- ➤ King Bed does not convert to Twin Beds
- ★ 2 Twin Beds (convert to King) and Single Sofa Bed
- 2 Twin Beds (convert to King) and 1 Upper Pullman
- King Bed (does not convert to Twin Beds) and Single Sofa Bed
- King Bed (does not convert to Twin Beds) and 1 Upper Pullman
- 2 Twin Beds (convert to King) and 2 Upper Pullmans
- 2 Twin Beds (convert to King), Single Sofa Bed and 1 Upper Pullman
- † 2 Twin Beds (convert to King) and Double Sofa Bed
- ∞ 2 Twin Beds (convert to King), Double Sofa Bed and 1 Upper Pullman
- Connecting staterooms (ideal for families and groups
- U Unisex Wheelchair Accessible Restroom
- All accommodations are non-smoking

- --- Accessible Routes including Ramps
- Restrooms, Elevators, Lifts and other Accessible Areas
- Fully Accessible Staterooms (FAC)
- Fully Accessible Staterooms Single Side Approach (FAC-SSA)
- Ambulatory Accessible Staterooms (AAC)
   Ambulatory Accessible Staterooms (AAC) that do not accommodate a scooter
- Stateroom does not accommodate a scooter

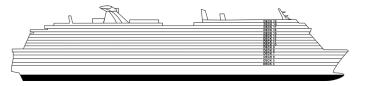
If traveling with a scooter, please confirm the stateroom you have selected accommodates your needs.

#### **DECK PLANS**

Please contact Guest Access Services for specific ship accessibility eatures. You may also visit

https://www.carnival.com/about-carnival/special-needs.aspx

Spa accommodations include private access, special amenities and priority reservations at the Cloud 9 Spa.



Gross Tonnage: 183,521 Length: 1130 feet Beam: 137 feet Cruising Speed: 17 Knots Guest Capacity: 5,374 (Double Occupancy)
Total Staff: 1,735 Registry: Panama

